TAB A



SHORT TERM FAMILY HOUSING- WARD 5

February 7, 2017

BOARD OF ZONING ADJUSTMENT

1700 RHODE ISLAND AVE, NE WASHINGTON, DC 20018

TABLE OF CONTENTS:

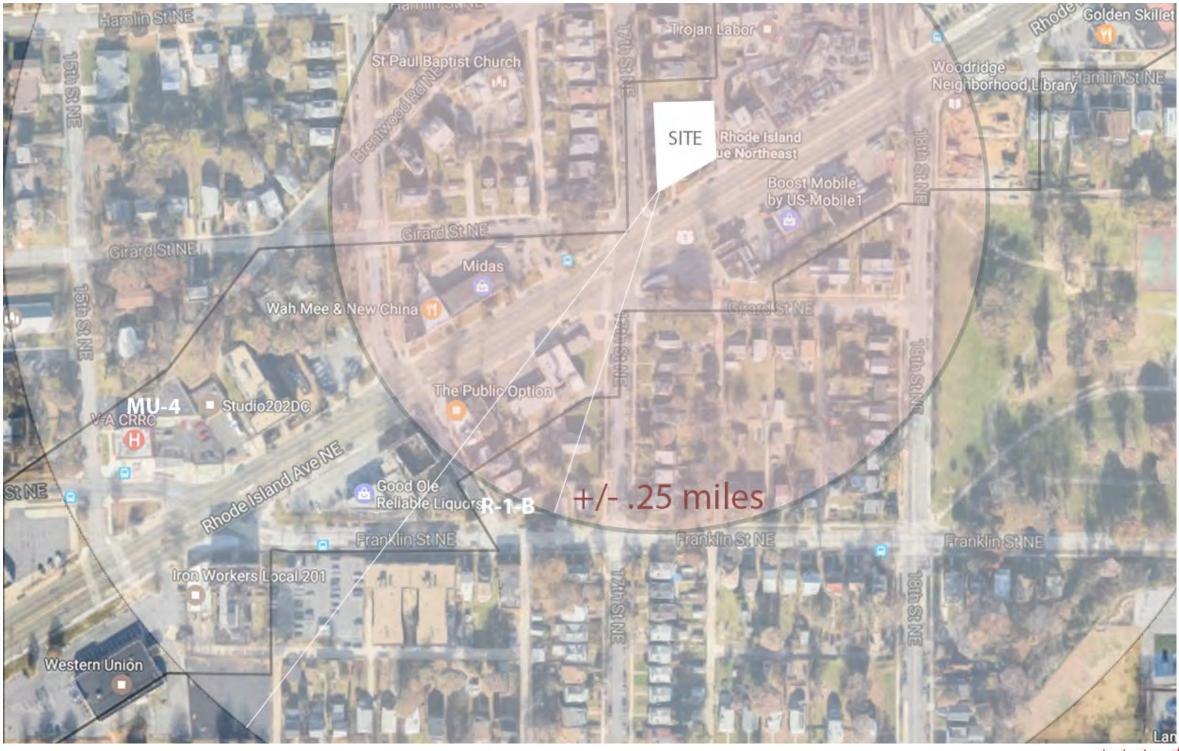
Cover	1
Site Location and Existing Zoning	
Overall Site Maps	3
Street View	5
Community Context	6
Existing Survey	7
Landscape Plans	8
Roof Plan	12
Street Section	13
Floor Plans	14
Building Data	21
Site Section	
Exterior Perspective	23
Elevations	
Building Sections	
Addendum BZA Application	











































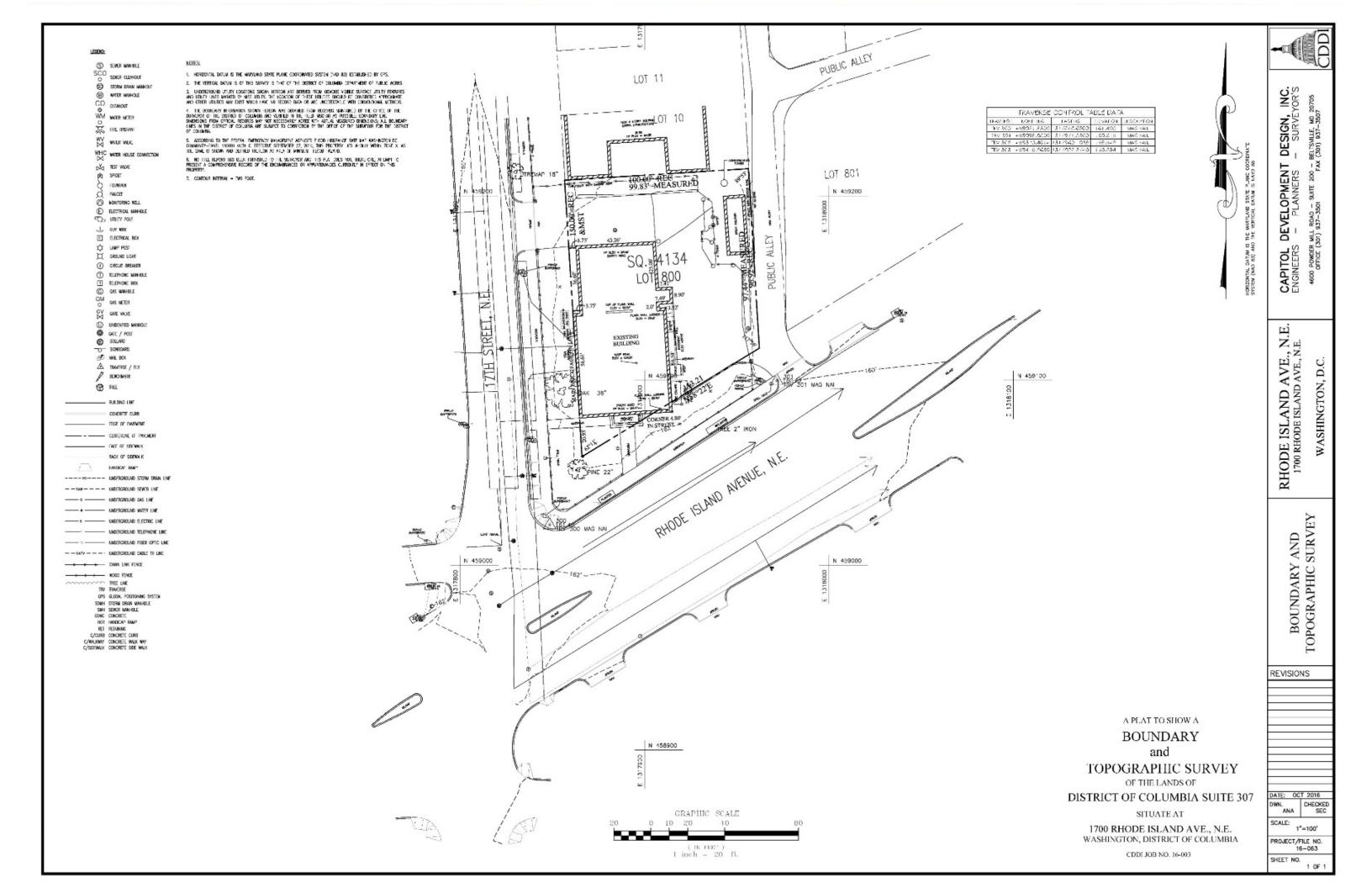
















LANDSCAPE GOALS FOR THE WARD 5 FAMILY SHELTER

- NEIGHBORHOOD GARDENS- Use planting in public and private space to soften the division between residents and neighbors and create gardens that both can enjoy.
- 2. REDUCE STRESS- Provide access to gardens and play space to reduce the stress of homelessness
- 3. PROTECT- Care for the existing large oak and spruce trees
- 4. RESPECT- Use the materials and features of the historic building to inform contemporary landscapes elements







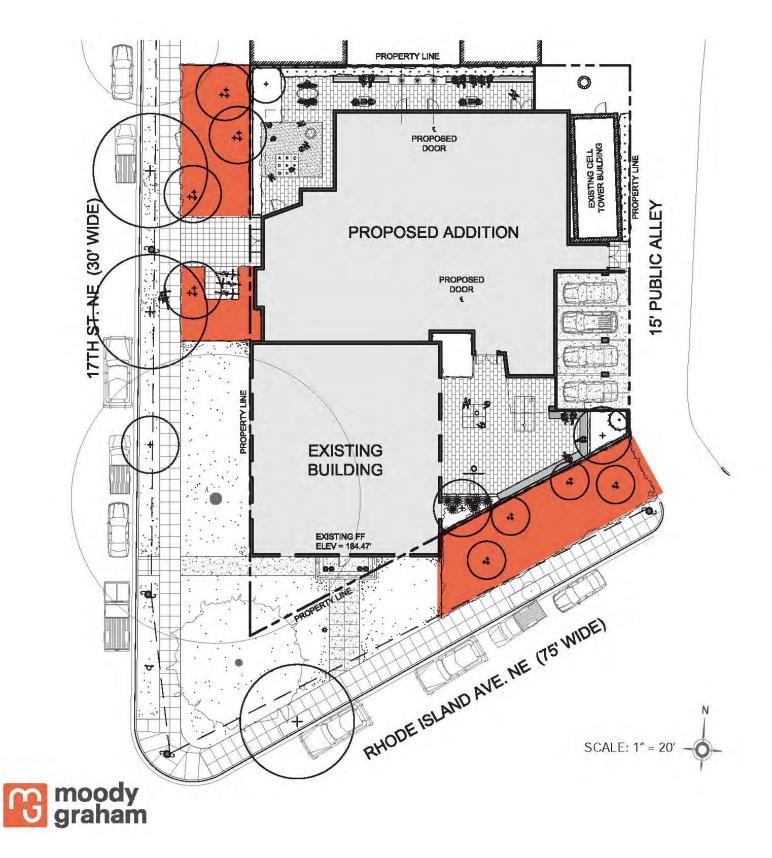














ORNAMENTAL GRASS BEDS



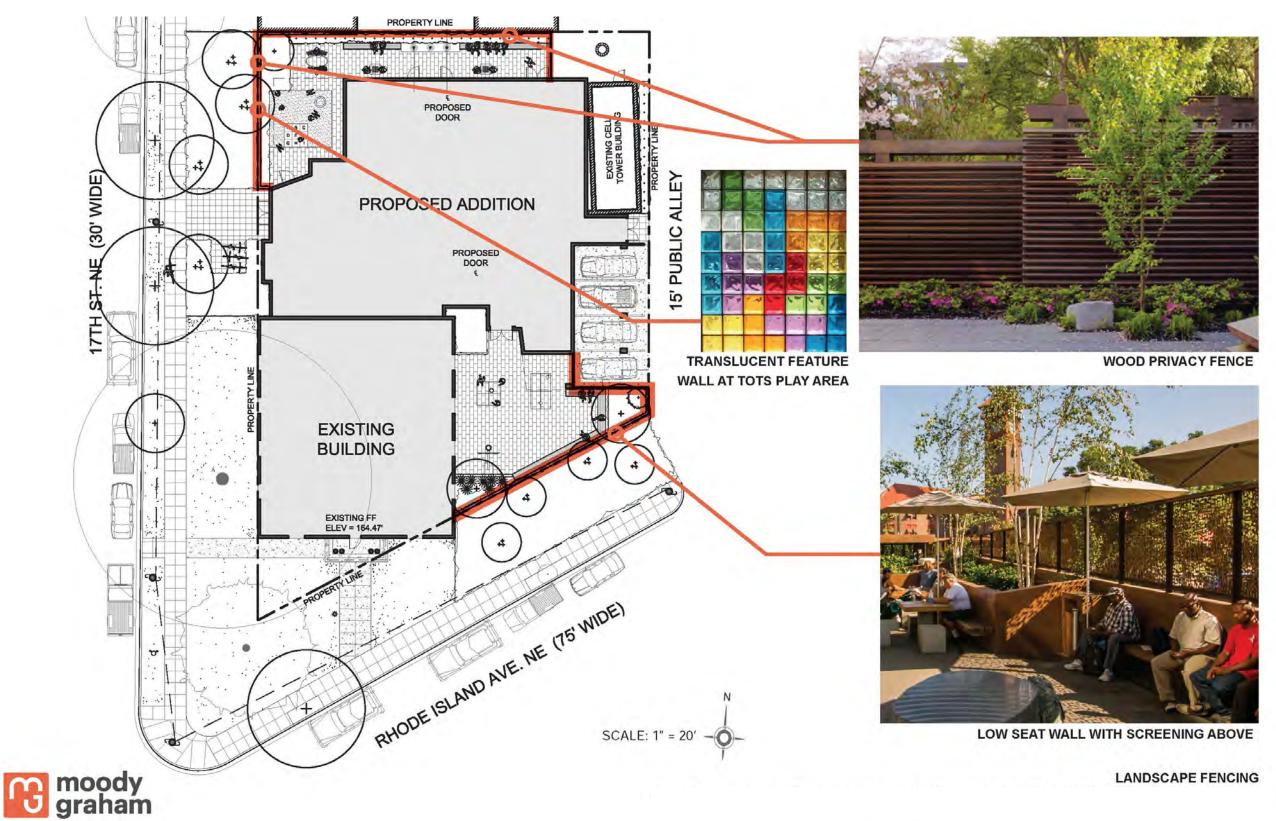
PERENNIAL BULB AND ORNAMENTAL GRASS GARDEN



SMALL TREE AND SHRUB PLANTING LAWN

LANDSCAPE PLANTING PRECEDENT IMAGES



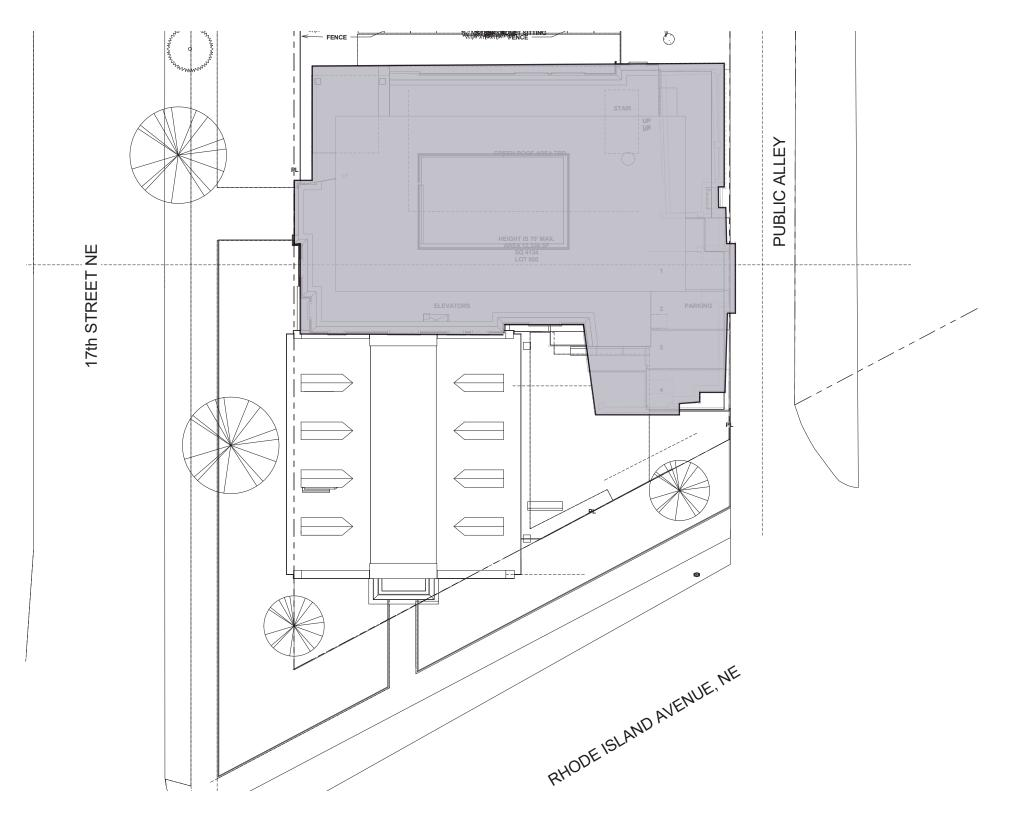










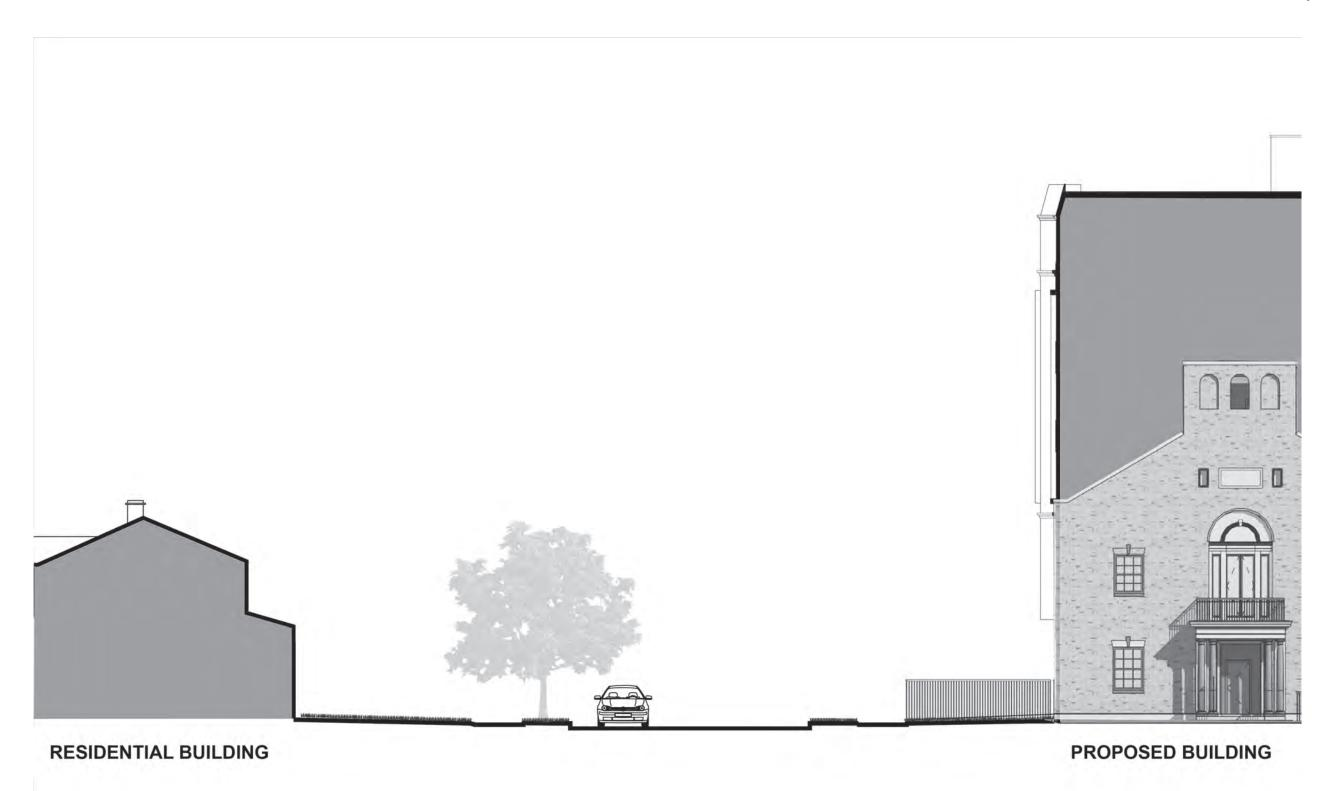


GROSS BUILDING AREA				
Name	Level	Area		
Existing Basement	0 BASEMENT	2837 SF		
New Basement	0 BASEMENT	1391 SF		
D BASEMENT	•	4228 SF		
Existing 1st Floor	1 FIRST FLOOR	2902 SF		
New 1st Floor	1 FIRST FLOOR	4636 SF		
1 FIRST FLOOR		7537 SF		
Existing 2nd	2 SECOND FL.	2841 SF		
New 2nd	2 SECOND FL.	6170 SF		
2 SECOND FL.		9010 SF		
Existing 3rd	3 THIRD FL.	1970 SF		
New 3rd	3 THIRD FL.	6184 SF		
3 THIRD FL.		8154 SF		
New 4th Floor	4 FOURTH FL.	6179 SF		
4 FOURTH FL.		6179 SF		
New 5th Floor	5 FLOOR	6179 SF		
5 FLOOR		6179 SF		
New 6th Floor	6 SIX	6178 SF		
6 SIX		6178 SF		
		47465 SF		





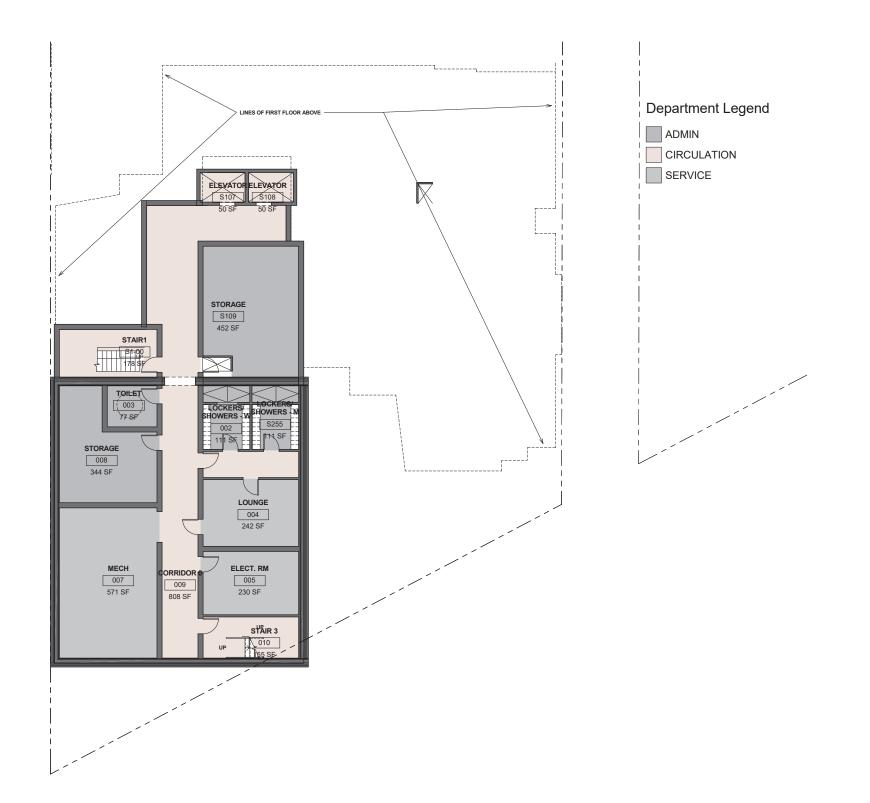












GROSS BUILDING AREA			
Name	Level	Area	
Existing Basement	0 BASEMENT	2837 SF	
New Basement	0 BASEMENT	1391 SF	
0 BASEMENT		4228 SF	
Existing 1st Floor	1 FIRST FLOOR	2902 SF	
New 1st Floor	1 FIRST FLOOR	4636 SF	
1 FIRST FLOOR		7537 SF	
Existing 2nd	2 SECOND FL.	2841 SF	
New 2nd	2 SECOND FL.	6170 SF	
2 SECOND FL.		9010 SF	
Existing 3rd	3 THIRD FL.	1970 SF	
New 3rd	3 THIRD FL.	6184 SF	
3 THIRD FL.		8154 SF	
New 4th Floor	4 FOURTH FL.	6179 SF	
4 FOURTH FL.		6179 SF	
New 5th Floor	5 FLOOR	6179 SF	
5 FLOOR	_	6179 SF	
New 6th Floor	6 SIX	6178 SF	
6 SIX		6178 SF	
		47465 SF	

